- Zhu, J., Yan, Q., Fan, A., Yang, K. and Hu, Z., The role of environmental, root, and microbial biomass characteristics in soil respiration in temperate secondary forests of northeast China. *Trees*, 2009, 23, 189–196.
- Bahn, M., Schmitt, M., Siegwolf, R., Richter, A. and Brtiggermann, S., Does photosynthesis affect grassland soil-respired CO<sub>2</sub> and its carbon isotope composition on a diurnal timescale? *New Phytol.*, 2009, **182**, 451–460.
- Devi, N. B. and Yadava, P. S., Seasonal dynamics in soil microbial biomass C, N and P in a mixed oak forest ecosystem of Manipur, North-east India. *Appl. Soil Ecol.*, 2006, **31**, 220–227.
- Devi, N.B. and Yadava, P. S., Emission of CO<sub>2</sub> from the soil and immobilization of carbon in microbes in a subtropical mixed oak forest ecosystem, Manipur, North-east India. *Curr. Sci.*, 2009, 96(12), 1627–1630.
- Kosugi, Y. *et al.*, Spatial and temporal variation in soil respiration in a Southeast Asian tropical rainforest. *Agric. For. Meteorol.*, 2007, 147, 35–47.
- Bahn, M., Knapp, M., Garajova, Z., Pfahringer, N. and Cernusca, A., Root respiration in temperate mountain grasslands differing in land use. *Glob. Change Biol.*, 2006, **12**, 995–1006.
- Heinemeyer, A., Ineson, P., Ostle, N. and Fitter, A. H., Respiration of the external mycelium in the arbuscular mycorrhizal symbiosis shows strong dependence on recent photosynthates and acclimation to temperature. *New Phytol.*, 2006, **171**, 159–170.
- Moyano, F. E., Kutsch, W. L. and Schulze, E. D., Response of mycorrhizal, rhizosphere and soil basal respiration to temperature and photosynthesis in a barley field. *Soil Biol. Biochem.*, 2007, **39**, 843–853.
- Carbone, M. S. and Trumbore, S. E., Contribution of new photosynthetic assimilates to respiration by perennial grasses and shrubs: residence times and allocation patterns. *New Phytol.*, 2007, 176, 124–135.
- Goyal, S., Chander, K., Mundra, M. C. and Kapoor, K. K., Influence of inorganic fertilizers and organic amendments on soil organic matter and soil microbial properties under tropical conditions. *Biol. Fert. Soils*, 1999, **29**, 196–200.
- 44. Chowdhury, M. A. H., Kouno, K., Ando, T. and Nagaoka, T., Microbial biomass, S mineralization and S uptake by African millet from soil amended with various composts. *Soil Biol. Biochem.*, 2000, **32**, 845–852.
- Garcia-Gill, J. C., Plaza, C., Soler-Rovira, P. and Polo, A., Longterm effects of municipal solid waste compost application on soil enzyme activities and microbial biomass. *Soil Biol. Biochem.*, 2000, **32**, 1907–1913.
- Peacock, A. D., Mullen, M. D., Ringelberg, D. B., Tyler, D. D., Hedrick, D. B., Gale, P. M. and White, D. C., Soil microbial community responses to dairy manure or ammonium nitrate applications. *Soil Biol. Biochem.*, 2001, **33**, 1011–1019.
- 47. Tu, C., Ristaino, J. B. and Hu, S., Soil microbial biomass and activity in organic tomato farming systems: effects of organic inputs and straw mulching. *Soil Biol. Biochem.*, 2006, **38**, 247–255.
- De-Deyn, G. B., Cornelissen, J. H. C. and Bardgett, R. D., Plant functional traits and soil carbon sequestration in contrasting biomes. *Ecol. Lett.*, 2008, 11, 516–531.

ACKNOWLEDGEMENTS. We thank the Department of Science and Technology, New Delhi, for funding through the SSS Programme and Indian Institute of Remote Sensing, Dehradun, for financial assistance through ISRO–GBP Programme (NVCPA project).

Received 18 November 2010; revised accepted 25 August 2011

Cry1Ac expression in transgenic *Bt* cotton hybrids is influenced by soil moisture and depth

## D. Blaise<sup>1,2,\*</sup> and K. R. Kranthi<sup>1</sup>

<sup>1</sup>Central Institute for Cotton Research, Nagpur 440 010, India
<sup>2</sup>Present address: Indian Institute of Soil Science, Berasia Road, Bhopal 462 038, India

Cry1Ac toxin concentration was assessed in leaves of *Bt* transgenic cotton hybrid grown on shallow (<60 cm) and deep (>90 cm) black soils of Nagpur, Maharashtra, India. Cry toxin concentration increased up to 80 days after sowing followed by a steep decline. In general, toxin concentration was greater on the deep black soils than the shallow soil. This was because of greater water-holding capacity of the deep soils. Cry toxin concentration was closely related to the soil water content. Beyond (excess moisture) and below (moisture deficit) field capacity, toxin concentration declined. A cubic polynomial best described the relationship between Cry toxin concentration and soil moisture content ( $R^2 = 0.95$ ).

**Keywords:** *Bt* cotton hybrid, black and shallow soil, Cry toxin, soil moisture.

COTTON cultivation, in India, was transformed after the introduction of Bt cotton hybrids. At present, almost the entire cotton acreage is planted under Bt transgenic hybrids. Consequently, productivity in the post-Bt era increased from 303 kg/ha in 2001-02 to 526 kg lint/ha in 2008-09 (ref. 1). Compared to the world average, however, productivity levels are still low mainly because of the abiotic constraints<sup>2</sup>. Most of the cotton grown in the country is rain-dependent and the crop experiences moisture stress. Furthermore, cotton is grown on soils of varying depths, and it has been observed that productivity is better on deep Vertisols compared to the shallow soils because the former has a better water-holding capacity<sup>3</sup>. Apart from productivity being affected, Cry toxin expression may also be affected. Water stress has been reported to affect expression of transgenes in transgenic crops such as maize<sup>4</sup>, peas<sup>5</sup> and cotton<sup>6-8</sup>. This has serious implications: (i) ineffective pest control; (ii) pest becoming resistant to the Bt toxin, and (iii) high pesticide use. Kranthi et al.<sup>9</sup> demonstrated that the toxin expression declined with crop age in all the Bt hybrids tested. Under rainfed conditions of central India, rains cease early in September. Thus, the crops grown in deep Vertisols are less likely to experience moisture stress than those grown on shallow soils. However, the impact on the Cry toxin production is less known. To address this issue field studies were conducted to assess the effect of soil depth on Cry toxin expression.

<sup>\*</sup>For correspondence. (e-mail: blaise\_123@rediffmail.com)

## RESEARCH COMMUNICATIONS

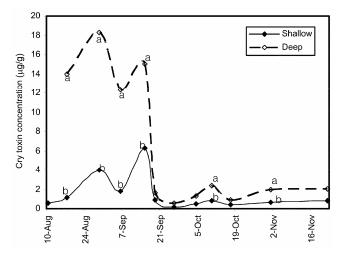
Field studies were conducted on soils of varying depth (shallow and deep soils) on the experimental fields of the Central Institute for Cotton Research, Nagpur, during the rainy season of 2006-07 and 2007-08. The shallow soils were classified as fine, hyperthermic, Vertic Ustopepts and their depth was less than 60 cm. The deep Vertisols were classified as very fine, montmorillonitic, hyperthermic and Typic Haplusterts, with soil depth >90 cm. Ankur-651 Bt was grown during both the years at a spacing of 60 cm between rows and 60 cm within rows. In 2007-08, Bunny Bt was grown in addition to Ankur-651 Bt with an inter-row spacing of 90 cm and intra-row spacing of 60 cm. Both the hybrids contained CrylAc gene (Mon 531 of Monsanto). Recommended dose of fertilizers (90 kg N, 19 kg P and 37 kg K) was applied and appropriate agronomic measures were adopted, such as pest control and weeding. Soil samples in the 0-0.15, 0.15-0.30 and 0.30-0.45 m soil depth were collected from each site (triplicate soil samples) during the crop growth period of 2006-07 and soil moisture content was determined gravimetrically. During 2007-08, soil samples were collected twice, coinciding with the peak Cry toxin expression.

For the Cry toxin analysis, leaf samples were collected from three plants of 21 plots of each soil type. Thus, there were 63 samples each for the shallow and deep soils. The third leaf from the top was sampled periodically during crop growth and immediately brought to the laboratory in ice chambers to be analysed for Cry toxin content<sup>10</sup>. Leaf discs were cut with Eppendorf vials, weighed and the samples were crushed in Eppendorf vials. Buffer solution was added and the Cry1Ac toxin content was determined using ELISA reader. Simultaneously, standards were also run and the data tabulated on a fresh weight basis as  $\mu g/g$ after dilution factors were accounted for. Scatter plot was made for the soil moisture content (average values for the soil depths sampled) and Cry toxin concentration, and curve fitting was done following the least square approach. The data for the period of August and September were utilized for the scatter plot and curve fitting because this period coincided with the maximum Cry toxin production.

Results indicate that the Cry toxin content was the greatest during August and September (Figures 1 and 2) and declined during October. Such a decline in Cry toxin concentration as the crop ages has been reported earlier<sup>9–12</sup>. This decline coincided with the peak boll formation stage. At this stage, the toxin concentration was 0.48–2.40  $\mu$ g/g. The toxin concentrations were, in general, less than the critical concentration of 1.90  $\mu$ g/g (ref. 9). Developing bolls are the largest sinks for N and plant assimilates. Thus, decline in Cry toxin concentration was probably due to a redistribution of N from the leaf tissue to the developing bolls. Consequently, N available for the toxin production would be reduced. A decline in the Cry toxin below the critical limit, within 110 days after sow-

ing, was reported earlier for this location<sup>9</sup> and our results corroborate those findings. Unusually, an increase in toxin concentration was observed from October to November. Such an increase could be due to an interaction of Cry toxin with proanthocyanin<sup>11</sup>. Manjunath *et al.*<sup>12</sup> reported such an increase in Cry1Ac concentration in *Bt* cotton hybrid MRC-7201 between 80 and 150 days after sowing.

The black cotton soils are highly variable in their depth and consequently have different moisture retention capacities. In 2006-07, Cry toxin concentration was significantly better in the Bt transgenic hybrids grown on deep Vertisols than in the shallow soils (Figure 1). Toxin concentration was more than fourfold greater in the deep black soils than the shallow soils at the time of boll formation (29 August to 15 September 2006). At later sample dates, Cry toxin concentration was greater in the deep black soils than the shallow soils. The plants grown on the shallow soils had toxin concentration  $<0.9 \,\mu g/g$ , which was less than the critical level of  $1.9 \,\mu\text{g/g}$ , from 19 September 2006 (81 days after sowing), which coincided with peak boll formation and boll maturation stages. On the other hand, the Bt plants grown on the deep black soils had Cry toxin concentration ranging from 1.29 to  $2.04 \mu g/g$ , except for the sample collected on 26 September 2006 (88 days after sowing). Interestingly, samples collected during boll maturation and boll opening (1 November 2006 and 22 December 2006) had Cry toxin concentration greater than the critical level. These differences were mainly due to a better moisture-holding capacity of the deep Vertisols. The deep black soils on an average were close to the field capacity on these sample dates, while the shallow soils had moisture content lower than the field capacity. Rochester<sup>8</sup> reported a significant reduction in Cry1Ac protein expression with a single four-day episode of severe drought. Although data on



**Figure 1.** Cry toxin concentration of Ankur-651 *Bt* as affected by soil depth in 2006–07 (values followed by the same letter for a given date are not statistically significant).

CURRENT SCIENCE, VOL. 101, NO. 6, 25 SEPTEMBER 2011

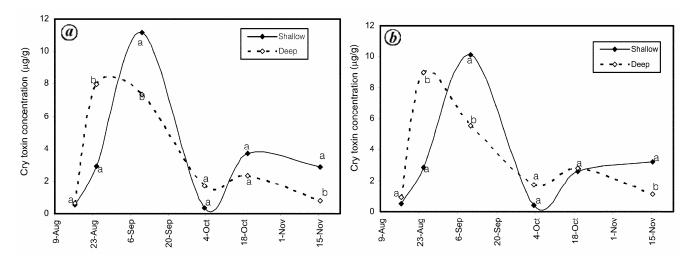


Figure 2. Effect of soil depth on Cry toxin expression of (*a*) Ankur-651 *Bt* and (*b*) Bunny *Bt* in 2007–08 (values followed by the same letter for a given date are not statistically significant).

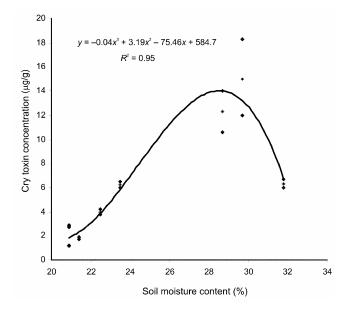


Figure 3. Correlation of Cry toxin concentration and soil moisture content.

bollworm damage were not collected, there is a likelihood of some bollworms developing resistance<sup>13</sup> to the Cry toxin because of low toxin concentrations in plants grown on shallow soils. However, the field reality is that bollworm resistance to *Bt* cotton has not occurred in the last 15 years since its commercial cultivation in several countries from 1996 and in India from 2002, but for rare reports in certain parts of Gujarat in 2009.

Under rainfed conditions, crops experience not only moisture deficit but also excess moisture condition which was the case in 2007. Leaves of the plant samples, collected on 24 August 2007 (flowering stage) from deep Vertisols, had nearly threefold greater Cry toxin concentration than those of the shallow soils, and these differences were significant (Figure 2a and b). At this time the soils were near field capacity. At later sample dates, a reverse trend was observed. As is evident from Figure 2, Cry toxin concentration was adversely affected in the deep soils which got saturated following heavy rains compared to the shallow soils which were well drained. Excess soil moisture content in the deep Vertisols compared to field capacity in the shallow soils, resulted in a decline in the toxin concentration to an extent of 35-45%. Field observations in China suggest that waterlogging has a much more damaging effect on the expression of Bt toxins compared to drought<sup>7</sup>. Decline in toxin concentration was greater in the Bunny Bt (Figure 2b) compared to the Ankur-651 Bt (Figure 2a), which was probably due to differences in the growth pattern of the hybrids. Ankur-651 Bt is of a shorter duration with a compact growth habit compared to the Bunny Bt, which is of a longer duration. Differences in the Cry toxin production were reported to vary among cultivars<sup>9,14</sup>.

Cubic polynomial best described the relationship between soil water content and the leaf Cry toxin concentration (Figure 3). The data indicate that the toxin concentration follows a diminishing pattern beyond field capacity. Toxin concentration declined whenever the soil was saturated or waterlogged. Luo *et al.*<sup>7</sup> reported reduced *Bt* protein content by 38–50% following waterlogging. Toxin concentration was also low at low soil moisture content and is in agreement with studies conducted on Vertisols in Australia<sup>8</sup>.

Our studies suggest that the Cry toxin concentration is affected by soil depth mainly due to the differences in soil water-holding capacity. Toxin concentration was optimal when the soils were close to field capacity. Soil moisture stress (excess as well as deficit) had an adverse effect on the toxin production.

- Venugopalan, M. V., Shankarnarayan, K., Blaise, D., Nalayini, P., Praharaj, C. S. and Gangaiah, B., *Bt* cotton (*Gossypium* sp.) in India and its agronomic requirements – A review. *Indian J. Agron.*, 2009, **54**, 343–360.
- 2. Boyer, J. S., Plant productivity and environment. *Science*, 1982, **218**, 443–448.
- 3. Blaise, D., Majumdar, G. and Tekale, K. U., On-farm evaluation of fertilizer application and conservation tillage on the productivity of cotton + pigeonpea strip intercropping on rainfed Vertisols of central India. *Soil Till. Res.*, 2005, **84**, 108–117.
- Trarore, S. B., Carlson, R. E., Pilcher, C. D. and Rice, M. E., *Bt* and non-*Bt* maize growth and development as affected by temperature and drought stress. *Agron. J.*, 2000, **92**, 1027–1035.
- Sousa-Majer, M. J., Turner, N. C., Hardie, D. C., Morton, R. L., Lamont, B. and Higgins, T. J. V., Response to water deficit and high temperature of transgenic peas (*Pisum sativum* L.) containing a seed-specific amylase inhibitor and the subsequent effects on the pea weevil (*Bruchus pisorum* L.) survival. J. Exp. Bot., 2004, 55, 497–505.
- Benedict, J. H., Sachs, E. S., Altman, D. W., Deaton, W. R., Kohel, R. J. and Berberich, S. A., Field performance of cottons expressing Cry1A insecticidal proteins for resistance to *Heliothis virescens* and *Helicoverpa zea* (Lepidoptera: Noctuidae). *J. Econ. Entomol.*, 1996, **89**, 230–238.
- Luo, Z., Dong, H., Li, W., Ming, Z. and Zhu, Y., Individual and combined effects of salinity and waterlogging on Cry1Ac expression and insecticidal efficacy of *Bt* cotton. *Crop Prot.*, 2008, 27, 1485–1490.
- Rochester, I. J., Effect of genotype, environmental conditions, and agronomic practices on cry1Ac protein expression in transgenic cotton. J. Cotton Sci., 2006, 10, 252–262.
- Kranthi, K. R. *et al.*, Temporal and intra-plant variability of Cry1Ac expression in *Bt* cotton and its influence on the survival of the cotton bollworm, *Helicoverpa armigera* (Hübner) (Noctuidae: Lepidoptera). *Curr. Sci.*, 2005, **89**, 291–298.
- Kranthi, K. R., Dhawad, C. S., Naidu, S., Mate, K., Patil, E. and Kranthi, S., *Bt*-cotton seed as a source of *Bacillus thuringiensis* insecticidal Cry1Ac toxin for bioassays to detect and monitor bollworm resistance to *Bt*-cotton. *Curr. Sci.*, 2005, **88**, 796–800.
- Olsen, K. M., Daly, J. C., Holt, H. E. and Finnegan, E. J., Seasonlong variation in expression of Cry1Ac gene and efficacy of *Bacillus thuringiensis* toxin in transgenic cotton against *Helicoverpa armigera* Hub. (Lepidoptera: Noctuidae). J. Econ. Entomol., 2005, 98, 1007–1017.
- Manjunatha, R., Pradeep, S., Sridhara, S., Manjunatha, M., Naik, M. I., Shivanna, B. K. and Hosmani, V., Quantification of Cry1Ac protein over time in different tissues of *Bt* cotton hybrids. *Karnataka J. Agric. Sci.*, 2009, **22**, 609–610.
- Tabashnik, B. E., Cassmann, A. J., Crowder, D. W. and Carriere, Y., Insect resistance to *Bt* crops: evidence versus theory. *Nature Biotechnol.*, 2008, 26, 199–202.
- Adamczyk, J. J., William, R. and Meredith, J., Genetic bases for viability of Cry1Ac expression among commercial transgenic *Bacillus thuringiensis* (*Bt*) cotton cultivars in the United States. *J. Insect. Sci.*, 2004, 8, 17–23.

Received 2 February 2011; revised accepted 26 August 2011

## Yield, soil health and economics of aonla (*Emblica officinalis* Gaertn.)based agri-horticultural systems in eastern India

## D. K. Das<sup>1,\*</sup>, O. P. Chaturvedi<sup>2</sup>, R. K. Jha<sup>1</sup> and Rajeev Kumar<sup>1</sup>

<sup>1</sup>Department of Forestry, Rajendra Agricultural University, Pusa, Samastipur 848 125, India

<sup>2</sup>Central Soil and Water Conservation Research and Training Institute, 218, Kaulagarh Road, Dehra Dun 248 195, India

An intercropping trial was conducted during 2007-2010 on 6-year-old aonla (Emblica officinalis Gaertn.; cv. NA-7) orchard planted at 6 m × 6 m spacing and growing under rainfed calciorthent soil, to identify the suitable and profitable intercrops. The intercrops grown were turmeric, ginger and arbi. The results indicated that the production of fruits significantly increased due to intercrops and it was maximum in aonla in association with turmeric (13.30 tonnes/ha) followed by arbi (11.71 tonnes/ha). On the other hand, reduction in yield of intercrops was 7.5-12.0% for turmeric, 12.2-19.3% for ginger and 15.7-25.3% for arbi compared to the yield in open area without trees. It was confirmed that aonla-based agri-horticultural systems were effective in bringing about improvement in the soil properties as reflected by the significant increase in organic carbon, available nitrogen and phosphorus. Economic analysis of the systems in terms of benefits : cost ratio revealed that 'aonla + turmeric' gave a higher value (6.29) followed by 'aonla + ginger' (3.44) and 'aonla + arbi' (3.20). The interspaces of the aonla orchard in calcareous belt of eastern India could be utilized for growing various intercrops to generate substantial additional income without adverse effect on the soil fertility and productivity of the main crop.

**Keywords:** Aonla, economic analysis, intercrops, soil fertility.

RESOURCE degradation leading to an unsustainable production system has demanded our attention for sustainable practices to assure continued production. In this context, aonla or Indian gooseberry (*Emblica officinalis* Gaertn.)based agri-horticultural system has immense potential to utilize and conserve rainfed area for betterment of poor farmers. Aonla being a deep-rooted deciduous tree species has a wide range of adaptability to grow in any type of soil. It is considered a highly tolerant and potential fruit species suitable for growing under salt-affected and wasteland/ravine lands. Aonla provides higher economic returns with little investments in plantation establishment and its management. Cultivation of agricultural crops

<sup>\*</sup>For correspondence. (e-mail: diptydaspusa@yahoo.co.in)

CURRENT SCIENCE, VOL. 101, NO. 6, 25 SEPTEMBER 2011